





Terra 94/124/184 UL Product guide

Terra fast chargers: The most deployed DC fast chargers in the world.

 \oplus

- Power sharing for high utilization
- Future proof, high-voltage technology
- Reliable, compact and flexible design
- Always connected, always smart

With more than 135 years of heritage in electrification technology, ABB offers a world-class EV charging solutions for safe, smart and reliable e-mobility – from the vehicle to the grid.

20,000+

fast chargers sold worldwide


in operation across **85+** countries

interoperability tested with 50+ OEMs

• **10+ years** •of EV charging field experience

24/7/365 connectivity for remote services

Terra 94/124/184 DC Fast Charger At a glance



AUTOMATIC authentication capability via CCS connector in the vehicle thanks to easy OCPP integration and Autocharge functionality

MAX CHARGING POWER

Terra 94: 90 kW Terra 124: 120 kW (and 2 x 60 kW) Terra 184: 180 kW (and 2 x 90 kW)

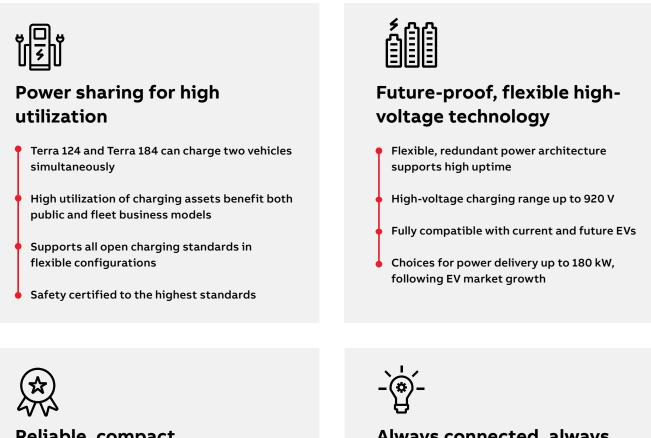
MAX CHARGING VOLTAGE CCS 920 VDC CHAdeMO 500 VDC

DIMENSIONS

Height 1900 mm / 74.8 in Width 5655 mm / 222.6 in Depth 880 mm / 34.6 in Weight 395 kg / 871 lbs

Why Terra DC Fast Chargers?

Advanced, flexible, compact and smart



Reliable, compact and flexible design

Based on the Terra platform, the most widely deployed DCFC family in the world

Space-saving, all-in-one footprint with very easy installation and servicing

Robust construction for all operational environments

Cable management options enhance longevity

Always connected, always smart

24/7 connectivity, 99.5% ABB network uptime

Remote services with remote firmware updates and upgrades

OCPP integration-ready as well as ABB Web Tools functionality

Autocharge and ISO 15118-ready for plug and charge operation

Fast charging beyond 50 kW Power sharing delivers high utilization

90kW Charging Points

Terra chargers can provide a quick refill adding 100 miles of range in as little as 15 minutes (Terra 94).*



one EV up to

90 kW



Retail/Shopping Sites

The Terra 124 charger can provide a full battery charge to two vehicles simultaneously while drivers are shopping, dining or at the movies.





one EV up to

120 kW

two EVs each up to 60 kW



Highway corridors and Fleets

The Terra 184 chargers can add 100 miles of range in as little as 10 minutes as well as fast-charge two vehicles at the same time in less than 20 minutes.*






one EV up to two EVs each up to

180 kW

90 kW



* Actual charging speed depends on the electric vehicle model(s) and charging conditions.



Simultaneous charging with high power fast chargers can deliver maximum charging asset utilization while serving an ever-growing population of large battery electric vehicles.

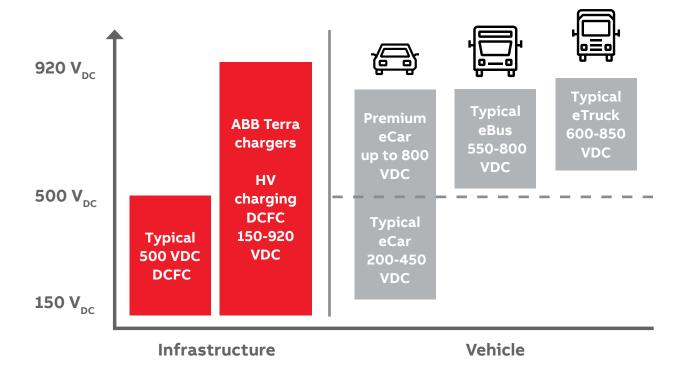
High voltage charging explained A future-proof strategy

High voltage charging capabilities

As electric vehicles and their use cases diversify, high voltage DC charging has become more important to increase charging power while ensuring as much efficiency, safety and usability in DC charging systems.

Traditional passenger vehicle battery packs are usually designed for 400 VDC charging, so many standard charging systems do not exceed 500 VDC capability. However, some newer vehicles may have battery packs that exceed 400 VDC, often in the 600 to 800 VDC range. Some EV battery packs, such as with vehicles designed for fleet usage, may only charge at high voltage ratings, demanding charging infrastructure that can deliver power tailored to HV battery packs.

ABB's Terra 94, Terra 124 and Terra 184 chargers are designed to meet EV battery voltage capabilities up to 920V to deliver charging services across a wider range of today's and tomorrow's EVs.



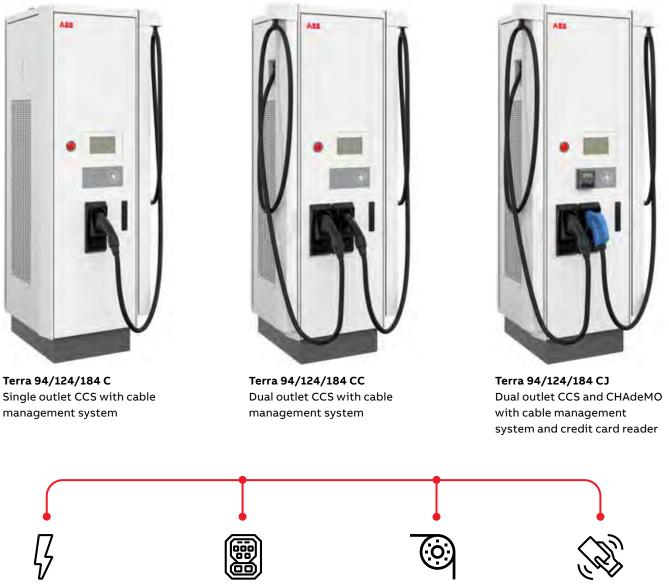
A high range of DC voltage capability is demanded to deliver efficient charging service to every EV and use case.

Terra charging times All-in-one charging for every EV

		Charging time (minutes)						
		50 kW Terra 54	90 kW Terra 94		120 kW Terra 124		180 kW Terra 184	
		Terra 54HV		2 EVs	1 EV	2 EVs	1 EV	
	60 kWh BEV 400 VDC	50	25	40	20	25	13	
Car	90 kWh BEV 400 VDC	70	40	60	30	40	20	
	100 kWh BEV 800 VDC	80	45	65	33	45	22	
	120 kWh BEV School Bus 400 VDC	95	53	80	40	55	26	
Bus/Truck	150 kWh BEV Delivery Van 800 VDC	120	65	100	50	65	33	
	200 kWh BEV Work Truck 800 VDC	160	88	133	66	88	44	
	300 kWh BEV 60' Transit Bus 800 VDC	240	130	200	100	130	66	

Charge times shown based on average vehicle battery management system (BMS) requesting charging power from 20% to 80% under mild environmental conditions. Data assumes vehicles capable of charging at cited power levels.

Designed for flexibility A configuration for every use case



Power levels

- 90 kW
- 120 kW / 60 kW shared
- 180 kW / 90 kW shared



Charging standards

- CCS+CHAdeMO
- CCS-only single outlet •
- CCS-only dual outlet

Cable management

- Reliable, tested system
- Factory or field install

User access / payment OCPP Integration Credit card reader

- PIN via Web Tools
- Autocharge/ISO 15118

Terra DC Fast Chargers Technical specification UL

Specifications	Terra 94	Terra 124	Terra 184			
Electrical						
Maximum output power	90 kW	120 kW or 60 kW x 2	180 kW or 90 kW x 2			
AC Input voltage	480Y / 277 VAC +/- 10% (60 Hz)					
AC input connection		utral)				
Nominal input current and input power rating	115 A, 96 kVA	153 A, 128 kVA	230 A, 192 kVA			
Recommended upstream circuit breaker(s)	150 A	200 A	300 A			
Power Factor*	> 0.96					
Current THD*		< 5%				
Short circuit current rating	65 kA					
DC output voltage	CCS-1: 150 - 920 VDC; CHAdeMO: 150 - 500 VDC					
DC output current	CCS-1: 200 A; CHAdeMO: 200 A					
Efficiency*	95%					
Interface and Control						
Charging protocols	CCS1 and CHAdeMO 1.2					
User interface	7" high brightness full color touchscreen display					
RFID system	ISO/IEC 14443A/B, ISO/IEC 15393, FeliCa™ 1, NFC reader mode, Mifare, Calypso, (option: Legic)					
Network connection	GSM/3G/4G modem; 10/100 Base-T Ethernet					
Communication	OCPP 1.6 Core and Smart Charging Profiles; Autocharge via OCPP					
Supported languages	English (others available on request)					
Environment						
Operating temperature	-35 °C to +55 °C / -31 °F to +131 °F (de-rating characteristics apply at extreme temperatures)					
Recommended storage conditions	-10 °C to +70 °C / 14 °F to +158 °C (dry environment)					
Protection	IP54, NEMA 3R; indoor and outdoor rated					
Humidity	5% to 95%, non-condensing					
Altitude	up to 2000 m (6560 ft)					
General						
Charge cable	6 m (19.6 ft)					
Dimensions (H x W x D)	1900 x 565 x 880 mm / 74.8 x 22.2 x 34.6 in					
Weight	350 kg / 775 lbs	365 kg / 800 lbs	395 kg / 870 lbs			
Compliance and safety	UL 2202, CSA No. 107.1-16; UL 2231-1, UL 2231-2, CSA STD C22.2 No. 107.1; NEC Article 625, EN 61851 EN 62196; CHAdeMO 1.2; DIN 70121, ISO 15118; IEC 61000-6-3; EMC Class B, FCC Part 15					

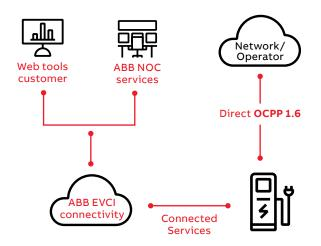
*Data shown at nominal output power

Flexible OCPP enablement Back-office integrations backed by ABB connectivity

Network communications

ABB has integrated with nearly every major charging network around the world for OCPP support across public and fleet charging operations. ABB chargers can be operated using a direct OCPP connection while linking to ABB's advanced diagnostics and firmware update services for additional intelligence, technical support as well as reduced maintenance.

Leading the industry in implementing authentication technologies, ABB enables Autocharge coupled with an OCPP server. This functionality offers access control at the vehicle level, ideal for fleet asset telematics. ABB's software engineers work with the latest standardized protocols in the EV charging industry including roaming platforms, energy management software and next generation authentication solutions.



Better and faster support: Chargers connected to ABB's network operations center can achieve the fastest remote support from ABB network engineers. This leads to higher uptime of a charger network, minimizes the number of unplanned on-site visits, and significantly reduces overall operational costs.

Scalability and security: IT resources can scale in the ABB Ability cloud while connectivity monitoring is supported by ABB around the clock. ABB leverages Microsoft Azure based security with fewer backend connections to monitor. \rightarrow

OCPP Integrations

The Open Charge Point Protocol (OCPP) includes a broad set of messages with a wide range of functionality for enterprise telematics and usage data. The transaction-based set-up of the messages makes it easy to connect to a back-end system to process charging sessions, define usage models and handle data. Other capabilities include integration with apps and energy management, such as with OCPP Smart Charging Profiles.



Plug and charge

Eliminating manual authentication methods for drivers while delivering granular data sets to network operators and fleets has never been easier with 'plug and play' charging solutions.

ABB supports Autocharge, in conjunction with an OCPP network integration, to meet vehicle-based authentication demands seamlessly with any CCS vehicle.

Additionally, ABB has proactively enabled ISO 15118 (Plug & Charge) for its charging systems to deliver more advanced plug and play charging experience for the next generation of electric vehicles.

ABB EV Infrastructure services For highest utilization and lowest downtime

Operational excellence

Charging infrastructure must be optimized for the highest utilization and lowest downtime. ABB's remote and real-time services meets that demand, incorporating a decade of experience with thousands of intelligent fast chargers deployed across the globe.

ABB's Terra family of all-in-one chargers are the easiest chargers in the market to service, with high uptime due to its innovative modularity, round the clock connectivity and experience-led design.





Remote services

- 24/7 connectivity
- Remote services

services

validation

OCPP integration

- Remote diagnostics
- Firmware upgrades
- Driver care web tools
- Charger Care web tools

Custom software

Parts and warranty services

- Full service warranty process
- Extended warranties
- Preventive service and maintenance
- Network spare parts programs
- Fleet spare parts programs

Training

- Standardized online training
- Customized service training
- Third-party service training programs



Customized enterprise software
support

Autocharge integration testing

· Interoperability testing and



ABB Inc.

950 W Elliott Road, Suite 101 Tempe, AZ, 85284 United States Phone: 800-435-7365 E-mail: US-evci@us.abb.com

ABB Inc.

800 Hymus Boulevard Saint-Laurent, QC H4S 0B5 Canada Phone: 800-435-7365 E-mail: CA-evci@abb.com

abb.com/evcharging



_

We reserve the right to make technical changes or modify the contents of this document without prior notice. We reserve all rights in this document and in the subject matter and illustrations contained therein. Any reproduction, disclosure to third parties or utilization of its contents – in whole or in parts – is forbidden without prior written consent of ABB. Copyright© 2021 ABB. All rights reserved.